IPS Empress Direct

The highly esthetic composite



masterpieces

Esthetics



The composite for highly esthetic fillings

IPS Empress® Direct is a highly esthetic composite for filling cavities in anterior and posterior teeth. It is available in five different translucency levels. Therefore, different types of anatomical features can be faithfully reproduced.

Lifelike shades for natural-looking restorations

Easy application of shade nuances with **Trans Opal**

Long-lasting esthetic results

Convenient handling

for sophisticated requirements

Clever mastery of demanding restorations



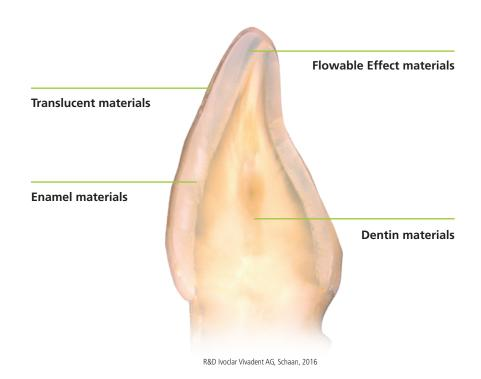


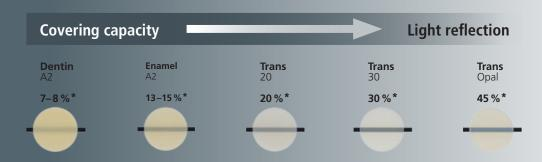
Lifelike shades for natural-looking restorations

Since the dentin and enamel parts of the tooth do not have the same translucent properties, more than one single shade is needed to imitate the natural tooth structure and all its special optical features.

The IPS Empress Direct shade system is based on the principle that dentin structure is replaced by a dentin substitute and enamel structure by an enamel substitute. The dentin materials feature true-to-nature opaque properties and therefore influence the overall shade from within the tooth. The enamel

materials are more translucent. This allows light to scatter naturally in the dentin material. The three additional materials Trans 20, Trans 30 and Trans Opal are available for controlling light reflections in the incisal region. These effects closely imitate those of the existing tooth structure.





Easy application of nuances with Trans Opal

In the teeth of young people in particular, the opalescent effect of the enamel manifests itself in a bluish-translucent appearance of the incisal edge. Opalescence is generally described as a light-scattering phenomenon within a translucent substance. An opalescent material has a bluish shimmer in reflected light. However, it has a reddish-orange appearance in transmitted light. The Trans Opal material allows these demanding shade requirements to be faithfully reproduced in one step due to its special micro-opal fillers.

Reflected light



True-to-detail characterization with flowable Effect materials

With the flowable characterization materials of the IPS Empress Direct Effect and IPS Empress Direct Color ranges any restorations can be creatively customized. The materials are simply applied just underneath the final covering layer.

Accentuation of mamelons and application of opalescent effects with IPS Empress Direct Effect Trans Opal





Dr Eduardo Mahn, Director Clinical Research, Universidad de los Andes Santiago, Chile

Application of fluorosis marks with IPS Empress Direct Color white





Imitation of enamel cracks with IPS Empress Direct Color ochre and brown





Dr Anton Lebedenko, Professional Service, Ivoclar Vivadent AG, Liechtenstein

Precise shade selection

Two autoclavable shade guides, one for enamel and one for dentin materials, facilitate the selection of the suitable shade. The shade samples are made of superior quality ceramic. This assures optimum shade stability and therefore reliable shade selection.








There is no simpler or more efficient way to reproduce the effect of natural opalescence. IPS Empress® Direct Trans Opal is easy to polish and a high-gloss finish is achieved.

Dr Markus Lenhard Switzerland







A long-lasting smile

Restorations made with IPS Empress Direct last for a long time. Since its introduction, IPS Empress Direct has been one of the leading esthetic composites on the market. More than 25 million fillings have been placed with the composite throughout the world*. Many happy and satisfied patients attest to the product's long-lasting and esthetic properties. The case of a 33-year-old patient shows that the esthetic results remained constant over a seven-year period. Very little wear occurred.

Starting situation, 2007



Recall appointment after one week



Recall appointment after seven years, 2014



Dr Eduardo Mahn, Director Clinical Research, Universidad de los Andes Santiago, Chile

Excellent longevity and esthetics

A study conducted by Prof. Dr Cerutti of Brescia University in Italy involved a total of 40 Class IV restorations, of which 20 were placed with IPS Empress Direct. After five years, 19 of the IPS Empress Direct restorations were checked. All of them were still *in situ* and intact. The data of the study confirms the excellent clinical performance and esthetic appearance of the restorations.

Ivoclar Vivadent AG, Liechtenstein, 2015

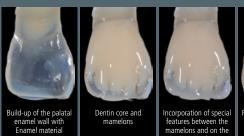
Convenient handling and long-lasting gloss

A special filler formula is responsible for the excellent handling properties of the materials. They are easy to sculpt and contour and they nevertheless hold their shape. They adapt very well to the cavity wall, thereby reducing the risk of marginal gap formation and enhancing the clinical reliability of the procedure. Due to the optimum distribution of the different sized filler particles, IPS Empress Direct is efficiently polished to a long-lasting high gloss using the one-step OptraPol polishers.



The IPS Empress Direct shade system is logically designed and therefore exceptionally easy to use: a dentin substitute replaces natural dentin and an enamel substitute replaces natural enamel. As a result, shade selection is a straightforward process and the material can be layered intuitively, even in complex cases.

Only a few steps to **lifelike restorations**





// Anyone can become a master at creating highly esthetic composite restorations in only five steps.

Dr Eduardo Mahn, Director Clinical Research Universidad de los Andes Santiago, Chile



Long working time

of more than 300 seconds¹

Short polymerization time

from 5 seconds; standardized for all shades²

Quick polish to a

high gloss finish

Very good radiopacity

of more than 250 % Al³









| |solate

Effective isolation with **OptraGate***, cotton rolls and saliva ejector



2 Bond

Direct intraoral application of the adhesive **Adhese® Universal** with the efficient VivaPen®

Time-saving contouring with **OptraSculpt**® due to its anti-stick effect



Restore

IPS Empress® Direct for natural-looking esthetic fillings



A

o Cure

Reliable and fast curing with the **Bluephase**® curing units



6 **Polish**

High-gloss polishing in only one step with **OptraPol**®

Delivery forms

Refills

Sculptable consistency available in 1 x 3-g syringe or 10 x 0.2-g Cavifils

IPS Empress Direct Dentin A1 | A2 | A3 | A3.5 | A4 | B1 | B2 | C3 | D2 | IVA5 | IVA6 | Bleach L Dentin | Bleach XL Dentin

IPS Empress Direct Enamel A1 | A2 | A3 | A3.5 | A4 | B1 | B2 | B3 | B4 | C1 | C2 | C3 | D2 | D3 | Bleach L Enamel | Bleach XL Enamel

IPS Empress Direct Translucent Trans 20 | Trans 30 | Trans Opal

Flowable consistency available in 1 x 1.8-g syringe (including 5 tips)

IPS Empress Direct Effect Trans 30 | Trans Opal | Bleach XL

IPS Empress Direct Opaque Opaque

IPS Empress Direct Color available in 1 x 1-g syringe (including 5 tips)

white | honey | blue | violet | ochre | brown | grey **IPS Empress Direct Color**

IPS Empress Direct System Kits

SYRINGES

686071AN

2 x 3 g Dentin (A2, A3) 3 x 3 g Enamel (A1, A2, A3)

1 x 3 g Trans 30

1 x 1.8 g Effect Trans Opal 1 x 1.8 q Opaque

1 x Autoclavable Shade Guide Dentin 1 x Autoclavable Shade Guide

Enamel/Translucent Various accessories

686072AN

2 x 3 g Dentin (A2, A3) 3 x 3 g Enamel (A1, A2, A3)

1 x 3 g Trans 30

1 x 1.8 g Effect Trans Opal

1 x 1.8 g Opaque

1 x OptraSculpt Pad Instrument

1 x OptraSculpt Pad Refill (4 mm) 1 x Autoclavable Shade Guide Dentin

1 x Autoclavable Shade Guide

Enamel/Translucent

Various accessories

CAVIFILS

686093AN

20 x 0.2 g Dentin (A2, A3) 30 x 0.2 g Enamel (A1, A2, A3)

10 x 0.2 g Trans 30

1 x 1.8 g Effect Trans Opal

1 x 1.8 g Opaque

1 x Autoclavable Shade Guide Dentin

1 x Autoclavable Shade Guide Enamel/Translucent

Various accessories

686095AN

20 x 0.2 g Dentin (A2, A3) 30 x 0.2 g Enamel (A1, A2, A3)

10 x 0.2 g Trans 30 1 x 1.8 g Effect Trans Opal

1 x 1.8 g Opaque

1 x OptraSculpt Pad Instrument

1 x OptraSculpt Pad Refill (4 mm)

1 x Autoclavable Shade Guide Dentin 1 x Autoclavable Shade Guide Enamel/Translucent

Various accessories

IPS Empress Direct Color Assortment

637898AN

7 x 1 g IPS Empress Direct Color 1 x 1.8 g IPS Empress Direct Opaque Various accessories

Accessories

Tips 20 x 0.4 mm 634847

IPS Empress Direct Color

Tips 20 x 0.9 mm 634849

IPS Empress Direct Effect IPS Empress Direct Opaque **IPS Empress Direct Pad** 628369

Autoclavable Shade Guide Enamel/Translucent 627215

Autoclavable Shade Guide Dentin 627214











Liechtenstein Tel. +423 235 35 35 Fax +423 235 33 60 www.ivoclarvivadent.com